Peliperately Different.







DOUBLE STO	REY							
LOT WIDTH	HOME DESIGN	M²	SQ					PG
10	Memphis 31	285	31	4	2	2.5	2	162-163
10	Harper 29	273	29	4	3	2.5	2	144-145
12.5	Frankky 35	322	35	4	3	2.5	2	136-137
12.5	Harvey 34	318	34	4	3	3	2	150-151
12.5	Lotus 34	313	34	5	3	3.5	2	158-159
12.5	Lotus 35	322	35	5	3	3.5	2	158-159
12.5	Monterey 32	300	32	4	2	2.5	2	166-167
12.5	Oscar 33	307	33	4	3	2.5	2	172-173
12.5	Oscar 37	347	37	4	3	2.5	2	172-173
12.5	Preston 35	328	35	4	3	2.5	2	176-177
13	Grayson 30	279	30	4	2	2.5	2	140-141
13	Grayson 33	309	33	4	3	2.5	2	140-141
13	Monterey 37	344	37	4	3	2.5	2	166-167
14	Aria 37	344	37	5	3	3	2	128-129
14	Aria 42	389	42	5	3	5.5	2	128-129
14	Harvey 37	346	37	4	3	3.5	2	150-151
14	Huxton 35	322	35	4	2	2.5	2	154-155
14	Monterey 30	285	30	4	2	2.5	2	168-169
14.5	Preston 40	377	40	4	3	2.5	2	176-177
15	Aurora 40	378	40	4	3	2.5	2	132-133
20	Rayven 27	251	27	4	2	2.5	2	182-183

THE PARTY OF THE P





QUALITY INSPECTIONS

We love to rise to a challenge and with independent quality inspections throughout your build, we ensure that every home we build is of the highest level of quality.*

MONTH WARRANTY

With inspections at 3, 12 and 24 months, our warranty period is double the industry's 12 month standard, ensuring you greater peace of mind.* YEARS EXPERIENCE

As supported NXT Building Group, our history spans over three decades as we continue to deliver the security and affordability that only a large builder can. YEAR
STRUCTURAL
GUARANTEE

We take the time and make the effort to create a beautiful home for you that is built to last and last and last, and we guarantee it.*

BEST PEOPLE HAND-PICKED

Carefully chosen over time, our brilliant team lead the way in industry experience, impeccable values and their commitment to the Brighton way.

WE CARE NOW & ALWAYS

From our caring people to our online customer portal, being a part of our Brighton Cares program means we're always here when you need us.

ARC-HITECT HOME DESIGNS

Personally crafted with passion and pride, every Brighton home is a smart, practical and architecturally stylish design that reshapes modern living.

MY CHOICE STUDIO & LOANS

Our qualified Interior Designers and Home Loan Specialists make it easy to personalise your new home and to secure the best loan for you.





Benefits of MyChoice Design Studio

NEW STUDIO

Our new MyChoice Design Studio located at Brighton Head Quarters offers the latest products, materials and electricals for every customer to touch, feel and appreciate in this home owner's heaven.

QUALIFIED INTERIOR DESIGNERS

From drawers and doors to sinks and switches, you'll be spoilt with service and choice between Australia's well-loved brands but sometimes, choices can be overwhelming... that's why you'll have the assistance of our fully qualified Interior Designers to guide you through every step of the way.

OPEN STUDIO

Our 'open studio' sessions will allow you to revisit our Studio as often as you like, conducted by one of our MyChoice Design Consultants to help you put together schemes, ask questions and receive pricing where possible to prepare you for your Selections Appointment.

Choice. It can be pretty

excilin

It can define who you are and has endless possibilities. But sometimes, choices can be, well, overwhelming.

That's why our dedicated MyChoice Design Studio Consultants are here to guide you through every step of the way, when it comes to styling your home.

SCAN ME TO VIEW
THE MYCHOICE
DESIGN STUDIO
Virtual Tour





SUPPORTING YOUNG

Brighton Homes is pleased to partner with Queensland based charity Youngcare. Initially singing on for three years of partnership in May 2019, the team at Brighton have decided to continue their support with this well aligned charity and to date, Brighton Homes has donated over \$300,000 through a variety of fundraising initiatives.

LIVES WITH YOUNGCARE

Youngcare creates choice and independence for young people with disabilities by providing fully accessible and age-appropriate living spaces, equipment and home modifications.


As one of Queensland's newest home builders, we are thrilled to partner with such a well aligned charity. Brighton believe the partnership is a perfect fit, with Youngcare's proceeds going towards housing for young people in Australia with high care needs.

Youngcare's partnership with Brighton Homes will help Youngcare raise vital funds and awareness for the young Australians who are currently living in accommodation unsuitable for their age and type of care.

In May 2021, Brighton Home's CEO Brad Collins participated in the Simpson Desert Challenge in support of Youngcare. Over nine days, Brad trekked more than 250km across the Simpson Desert and raised over \$243,500 with \$120,000 of that donated by the NXT Building Group.

Brighton Homes is honoured to work with such an incredible charity and look forward to the ongoing partnership and exciting projects we have lined up with Youngcare.













BRISBANE ibus

BRIGHTON WAS OFFICIALLY WELCOMED INTO THE LION'S DEN AT THE START OF 2019. COMMITTING TO A FURTHER 2-YEAR PARTNERSHIP IN 2020, NOT ONLY FOR THE HOME AND AWAY SEASON BUT TO INCLUDE THE PRE-SEASON TRADE & DRAFT AND THE BRISBANE LIONS AFLW TEAM.

Our signage is proudly displayed around the Gabba and advertised on the Club's website and social media channels. Additionally Brighton Homes is the official naming rights partner for the Brisbane Lion's newest training facility in Springfield, Brighton Homes Arena.

Officially opening in November 2022 this state-of-the-art facility is the home of the Brisbane Lions Elite Performance Centre and a social hub for the Springfield community.

Brighton Homes CEO, Brad Collins is thrilled to continue the partnership. "Brighton is very excited to continue to be an official partner of the Brisbane Lions. We feel that our two brands continue to be on the same journey towards growth and success. With a big part of our future development in the western corridor, we believe that our alliance with the Lions enables us to both gain presence and involvement within the greater Springfield community" Brad said. Brighton Homes is honoured to be aligned with such a dedicated and energised team and is excited to continue to encourage and support the young and upcoming footy stars of tomorrow, as well as female players in Queensland.

#BrightonHomesAu #Uncaged

YOUR PERSONAL CUSTOMER PORTAL

All Brighton Homes customers have access to our MyHome Customer Portal which allows you to view the most current photos and progress updates as your new home is being built.

You'll find plenty of progress information about each stage, plus FAQs and documents to help guide you through your building process.

ANYTIME ACCESS

Secure 24/7 access to track the progress of your build.

DOCUMENTS

Your personal home building documents are uploaded when you reach key milestones including your plans, colour selections and contract.

MY PHOTOS

Regular upload of photos of your building progress.

MY BRIGHTON TEAM

Contact details for your Project Coordinator, Building & Design Consultant and Construction team.

MY PROGRESS UPDATES

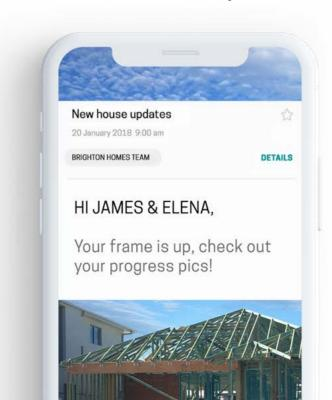
Status updates on progress, plus information about the next stages.

MY NOTIFICATIONS

You will receive notifications when there are updates in your Portal so you can check them out as they happen.

MY SURVEYS

You have eight opportunities to provide feedback at different stages of your journey via online surveys so we can ensure we capture your feedback.



KEY BUILDING PROGRESS STAGES

DREAM HOME JOURNEY BEGINS COLOUR SELECTIONS COMPLETED **CONTRACT SIGNING** COUNCIL APPROVAL COMMENCING CONSTRUCTION SLAB COMPLETE FRAME COMPLETE **BRICKWORK** 0000 COMPLETE INTERNAL FITOUT PRE HANDOVER **INSPECTION** HANDOVER **BRIGHTON CARES** WARRANTY & MAINTENANCE








A PLACE FOR everything

THE ADINA

The masterfully crafted Adina has separated sleep from play so you can have the best of both worlds and more. Topped off by an outdoor living at the centre of the home, accessible from almost every zone, this design will turn your everyday living into a whole new experience.





@&&&&&D&&&&&&&&&&&&&





4 🕮 3 🕮 2 🗐 2 😂

Total m² 253 | 27sq

11.25m Width X 24.57m Length

Designed to suit:

Min lot width - 12.5m

Meals	5.0 X 3.3
amily	5.3 X 4.3
Master Suite	3.8 X 4.2
Bed 2	3.0 X 3.1
Bed 3	3.3 X 3.1
Bed 4	3.2 X 3.1
Activities	6.0 X 3.0
Entertainment	3.6 X 4.1
Double Garage	5.8 X 6.0
Outdoor Living	3.9 X 4.5
Porch	1.3 X 2.0



ADINA

THE BARNET FACADE

Individualise your home by using different materials, textures and colour - the possibilities are endless.

Speak to a Building & Design Consultant about other facades available on the Adina.


28




A HOME THAT, aslowns

THE AVELINE

The Aveline has everything you could ask for all on one level without sacrificing style or functionality. The four bedroom design brings everyone together yet offers cleverly designed spaces that give each member of the home privacy when they need it most.





O NISPLAY

AT KALINA, SPRINGFIELD

2021 MBA REGIONAL AWARD WINNER






4 = 3 = 2 = 2 =

Total m² 255 | 27sq 12.50m Width x 25.00m Length

Designed to suit:

Min lot width - 14.5m

Meals	3.3 X 3.7
Family	6.1 X 4.5
Master Suite	4.5 X 3.6
Bed 2	2.9 X 3.0
Bed 3	4.0 X 3.0
Bed 4	3.8 X 3.0
Activities	3.3 X 5.1
Entertainment	4.4 X 3.7
Double Garage	5.8 X 6.0
Outdoor Living	2.8 X 3.7
Porch	1.6 X 2.5



STYLE AND Sophistication

THE COOPER

A home that provides unique single storey living that caters to all your relaxation and entertainment desires.

This home boasts sophistication in both the design and style; with a subtle 70's vibe, re-imagined for a modern home.







4 = 3 = 2 = 2 =

Total m² 314 | 34sq 14.51m Width X 23.99m Length

Designed to suit:

Min lot width - 17m

Meals	5.4 X 4.5
-amily	4.3 X 4.1
Master Suite	4.0 X 4.5
Bed 2	4.4 X 3.1
Bed 3	3.2 X 3.5
Bed 4	3.2 X 3.5
Entertainment	4.4 X 4.6
Retreat	4.9 X 3.5
Double Garage	5.8 X 6.0
Outdoor Living	2.8 X 8.3
Porch	2.0 X 1.8



COOPER/ forcodes

THE VERMONT FACADE

Individualise your home by using different materials, textures and colour - the possibilities are endless.

Speak to a Building & Design Consultant about other facades available on the Cooper.

39




GENEROUS

THE GEMMA

The Gemma will allow your family to celebrate privacy and togetherness in beautiful single storey living. It's time to realise just how generous single storey living with Brighton is.











4 = 3 = 2 = 2 =

Total m² 285 | 31sq 12.30m Width X 26.00m Length

Designed to suit:

Min lot width - 14m

1eals	6.0 X 3.3
amily	6.0 X 4.1
1aster Suite	3.9 X 4.0
Bed 2	4.5 X 3.4
Bed 3	3.4 X 4.2
Bed 4	3.9 X 3.1
Activities	3.9 X 2.9
Intertainment	4.5 X 3.5
itudy Nook	1.7 X 4.1
Oouble Garage	5.8 X 6.0
Outdoor Living	2.9 X 3.8
Porch	2.1 X 2.2



A PLACE TO Julye

THE JAMIESON

The Jamieson celebrates luxurious sun kissed spaces in a configuration that entices you to relax, escape and unwind. This home truly makes for magical moments.







47







Total m² 276 | 30sq

13.55m Width X 24.49m Length

Designed to suit:

Min lot width - 16m

Floor plan portrays the Classic facade and will differ slightly with other facade options.

Meals	4.4 X 2.9
Family	5.2 X 4.3
Master Suite	4.2 X 3.6
Bed 2	4.1 X 3.0
Bed 3	2.6 X 3.6
Bed 4	2.8 X 3.5
Entertainment	3.7 X 4.1
Activities	4.8 X 3.1
Double Garage	5.7 X 6.0
Outdoor Living	6.7 X 3.5
Porch	1.7 X 2.2

4 = 3 = 2 = 2 =

Total m² 255 | 27sq

13.38m Width X 23.93m Length

Designed to suit:

Min lot width - 15m

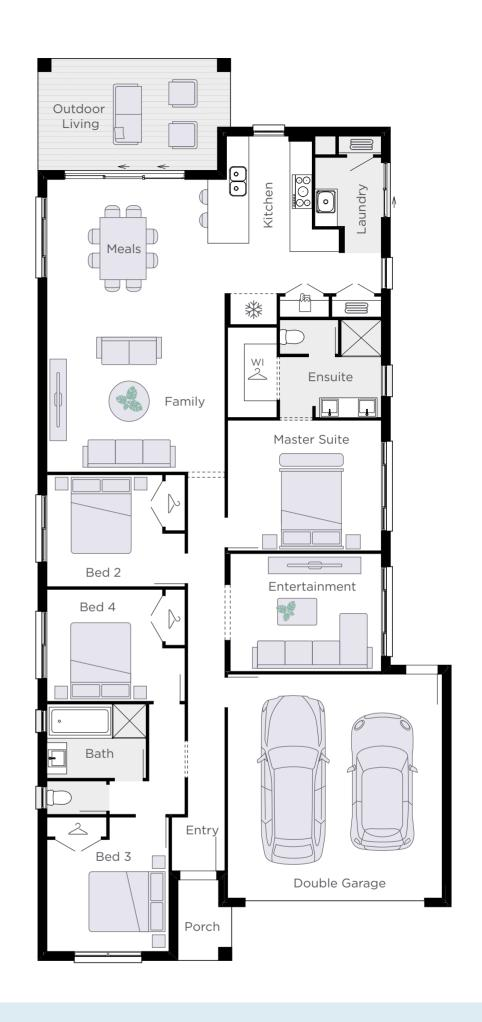
Floor plan portrays the Classic facade and will differ slightly with other facade options.

Meals	4.3 X 2.9
Family	5.0 X 3.8
Master Suite	3.5 X 3.6
Bed 2	4.2 X 3.0
Bed 3	3.0 X 3.6
Bed 4	3.0 X 3.5
Activities	4.9 X 3.1
Entertainment	3.0 X 3.6
Double Garage	5.7 X 6.0
Outdoor Living	6.0 X 3.5
Porch	1.4 X 2.2

JAMIESON 30







4 = 2 = 2 = 2 = =

Total m² 225 | 24sq 11.07m Width X 24.16m Length

Designed to suit:

Min lot width - 12.5m


Meals	4.8 X 3.1
amily	4.8 X 4.8
Master Suite	4.1 X 3.5
Bed 2	3.7 X 3.0
Bed 3	3.3 X 3.6
Bed 4	3.7 X 3.0
Entertainment	4.1 X 3.2
Double Garage	5.8 X 6.0
Outdoor Living	5.2 X 3.0
Porch	1.4 X 2.2



WELCOME LIFE'S SPECIAL MONNEMS

THE JEMIMAH

Allow the Jemimah to open your eyes to the possibilities of single storey living.
This home was made for welcoming and enjoying all of life's special moments.







AT EVERLEIGH, GREENBANK





4 = 2 = 2 = 2 =

Total m² 243 | 26sq

11.24m Width X 24.00m Length

Designed to suit:

Min lot width - 12.5m

4.0 X 3.3
5.1 X 4.2
3.3 X 4.0
3.0 X 3.0
3.0 X 3.6
3.0 X 3.6
3.5 X 3.8
5.7 X 6.0
3.8 X 3.7
1.7 X 2.7




FIND JOY AROUND EVERY COMMEN

THE JUNIPER

This single storey home has it all on one, cleverly designed level. The stylish home offers a seamless flow from front to back and is perfect for a family of two, three or four, there's even room for guests.







AT COVELLA, GREENBANK & HARMONY, PALMVIEW

2021 MBA REGIONAL, STATE & NATIONAL

2021 HIA REGIONAL AWARD WINNER





4 = 3 = 2 = 2 =

Total m² 253 | 27sq 12.75m Width X 23.40m Length

Designed to suit:

Min lot width - 15m

Meals/Family	5.1 X 9.0
Master Suite	4.5 X 3.5
Bed 2	3.1 X 3.0
Bed 3	3.1 X 4.1
Bed 4	3.8 X 3.0
Activities	3.8 X 4.0
Entertainment	4.3 X 3.4
Double Garage	5.8 X 6.0
Outdoor Living	4.2 X 3.3
Porch	2.0 X 1.8





JUNIPER forcodes

THE MAIZEY FACADE ON DISPLAY AT COVELLA, GREENBANK AND HARMONY, PALMVIEW

Individualise your home by using different materials, textures and colour - the possibilities are endless.

Speak to a Building & Design Consultant about other facades available on the Juniper.


59




KEEP CALM AND kickback

THE KAIYA

This single storey home is a humble design boasting a super relaxed vibe, with no fuss. Everything fits on the one floor so beautifully – all it needs is your personal touch!









4 🕮 1 🕮 2 🗐 2 😂

Total m² 233 | 25sq 11.25m Width X 23.65m Length

Designed to suit:

Min lot width - 12.5m

Floor plan portrays the Classic facade and will differ slightly with other facade options.

Meals/Family	4.8 X 7.1
Master Suite	4.9 X 4.0
Bed 2	3.2 X 3.6
Bed 3	3.2 X 3.6
Bed 4	3.0 X 3.0
Double Garage	5.8 X 6.0
Outdoor Living	4.9 X 3.5
Porch	1.7 X 2.1

AT COVELLA, GREENBANK



KAIYA forcodes

THE MADDOX FACADE ON DISPLAY AT COVELLA, GREENBANK

Individualise your home by using different materials, textures and colour - the possibilities are endless.

Speak to a Building & Design Consultant about other facades available on the Kaiya.

64



LIVE IN PURE COMPON

THE KENZIE

The Kenzie is perfect for those wanting to start a family or even those looking to downsize – you'll be surprised how versatile this single storey design is! Find your own comfort in the Kenzie, a design made for living.







O NISPLAY

AWARD WINNER

AT ARISE, ROCHEDALE





3 = 3 = 2 = 2 =

Total m² 244 | 26sq 11.40m Width X 23.50m Length

Designed to suit:

Min lot width - 12.5m

Meals/Family	5.1 X 7.6
Master Suite	4.6 X 4.2
Bed 2	3.4 X 3.1
Bed 3	3.4 X 3.7
Activities	3.4 X 4.5
Entertainment	3.4 X 4.2
Double Garage	5.8 X 6.0
Outdoor Living	3.1 X 4.7
Porch	1.6 X 2.0



KENZIE forcodes

THE LUNA FACADE ON DISPLAY AT ARISE, ROCHEDALE

Individualise your home by using different materials, textures and colour - the possibilities are endless.

Speak to a Building & Design Consultant about other facades available on the Kenzie.

70




LIVE THE LUXE life

THE LENTARA

Perfectly balanced from front to back, the Lentara provides a layout that empowers you to be enriched, fulfilled and free with plentiful spaces and the luxury of light.









3 = 2 = 2 = 2 =

Total m² 211 | 23sq 11.30m Width X 21.85m Length

Designed to suit:

Min lot width - 12.5m

Floor plan portrays the Classic facade and will differ slightly with other facade options.

Meals/Family	4.5 X 7.6
Entertainment	4.7 X 3.7
Master Suite	3.5 X 4.0
Bed 2	3.5 X 3.0
Bed 3	3.8 X 3.0
Double Garage	5.8 X 6.0
Outdoor Living	4.2 X 3.1
Porch	1.5 X 2.1

LENTARA 23




MAKE
YOURSELF

White

THE LEXIE

The Lexie is a beautiful singlestorey design that is compact yet clever. The master suite sits at the front of the home with a cleverly designed walkin robe and a small hallway that separates the bedroom and ensuite.



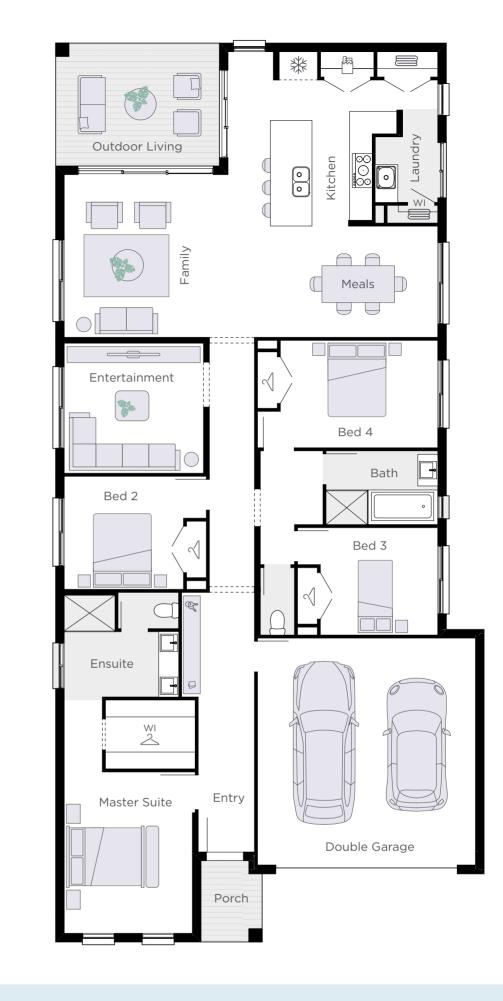




79







4 = 2 = 2 = 2 =

Total m² 254 | 27sq

11.35m Width X 24.79m Length

Designed to suit:

Min lot width - 12.5m

Floor plan portrays the Classic facade and will differ slightly with other facade options.

Meals 4.4 X 3.2 Family 5.5 X 4.8 Master Suite 3.4 X 4.3 Bed 2 3.8 X 3.0 Bed 3 3.7 X 3.0 Bed 4 4.8 X 3.0 Entertainment 3.7 X 3.6 Double Garage 5.8 X 6.0 Outdoor Living 4.3 X 3.5 Porch 1.6 X 2.2

4 = 2 = 2 = 2 = 2

Total m² 244 | 26sq

11.35m Width X 23.80m Length

Designed to suit:

Min lot width - 12.5m

Floor plan portrays the Classic facade and will differ slightly with other facade options.


Meals 4.4 X 3.0 Family 5.5 X 4.3 Master Suite 3.4 X 4.3 Bed 2 3.8 X 3.0 Bed 3 3.7 X 2.9 Bed 4 4.8 X 2.9 Entertainment 3.7 X 3.5 Double Garage 5.8 X 6.0 Outdoor Living 4.3 X 3.3 Porch 1.6 X 2.2



MOMENTS OF loveliness

THE LOLA

A single storey home perfect for young families or downsizers who don't want to compromise on the areas that makes living easy. The Lola allows for many moments of loveliness in your life.





AT AURA, BELLS CREEK





3 = 2 = 2 = 2 = =

Total m² 231 | 25sq 12.95m Width X 21.47m Length

Designed to suit:

Min lot width - 14m

Floor plan portrays the Classic facade and will differ slightly with other facade options.


Meals	3.9 X 3.1
Family	5.1 X 4.1
Master Suite	4.6 X 3.7
Bed 2	3.9 X 3.0
Bed 3	3.9 X 3.0
Entertainment	3.9 X 4.0
Study Nook	2.0 X 2.4
Double Garage	5.7 X 6.0
Outdoor Living	4.5 X 3.7
Porch	1.7 X 1.9



MARVELLOUSLY Melodious

THE MELODY

The Melody sings with beautiful and thoughtful design features that make a house a home. A smaller design that doesn't miss a beat, this home is perfect for downsizers or new families.





O DISPLAY

AT KALINA,
SPRINGFIELD





3 = 2 = 2 = 2 = =

Total m² 222 | 24sq 10.95m Width X 23.50m Length

Designed to suit:

Min lot width - 12.5m

Floor plan portrays the Classic facade and will differ slightly with other facade options.


Meals/Family	4.7 X 7.4
Master Suite	4.3 X 3.6
Bed 2	3.0 X 3.5
Bed 3	3.0 X 3.4
Entertainment	3.5 X 3.6
Double Garage	5.7 X 6.0
Outdoor Living	4.7 X 3.4
Porch	1.6 X 3.1





THE MERIDIAN

The Meridian takes into consideration the things that really matter, from lazy Sunday mornings to the clinking of glasses to practicing your culinary skills; a home that celebrates it all.





2019 HIA AWARD WINNER 2019 MBA AWARD WINNER







4 = 3 = 2 = 2 =

Total m² 287 | 30sq

13.43m Width X 23.87m Length

Designed to suit:

Min lot width - 15m

Floor plan portrays the Classic facade and will differ slightly with other facade options.

Family 5.4 X 4.9 5.4 X 4.0 Meals Master Suite 3.5 X 4.2 Bed 2 3.2 X 3.2 Bed 3 3.3 X 3.8 Bed 4 3.3X 3.8 Entertainment 3.9 X 4.2 3.8 X 3.8 Activities Double Garage 5.8 X 6.0 Outdoor Living 4.9 X 3.8 4.2 X 2.6 Home Office Porch 1.7 X 2.0

4 = 3 = 2 = 2 =

Total m² 248 | 27sq

11.70m Width X 23.82m Length

Designed to suit:

Min lot width - 14m

Floor plan portrays the Classic facade and will differ slightly with other facade options.

Meals 3.8 X 3.9 3.9 X 5.1 Family Master Suite 3.3 X 4.0 Bed 2 3.2 X 3.2 Bed 3 3.3 X 3.7 Bed 4 3.3 X 3.7 Activities 3.8 X 3.8 Entertainment 3.5 X 3.3 Home Office 2.4 X 2.6 Double Garage 5.8 X 6.0 **Outdoor Living** 3.3 X 3.8 Porch 1.7 X 2.0

MERIDIAN 27





MERIDIAN

THE MONDENA FACADE ON DISPLAY AT THE SURROUNDS, HELENSVALE

Individualise your home by using different materials, textures and colour - the possibilities are endless.

Speak to a Building & Design Consultant about other facades available on the Meridian.

LET YOUR FACADE SHINE









CHOOSE FROM A RANGE OF FACADE STYLES TO INDIVIDUALISE YOUR HOME. ADD SOME FLAIR BY ADDING DIFFERENT TEXTURES, COLOUR AND MATERIALS.









Classic facade is the standard no cost facade. All other facades are upgrade options and available at an additional cost. Images of facades shown are to be used as a guide only and may contain upgrades such as feature bricks, render, cladding, roofing, feature tiles, feature paint and upgraded garage and front doors. Material finishes shown are purely an expression of the artist and are available at additional costs. Facades shown are a style only and may differ depending on the house type chosen. Please refer to our current price list and specifications for facade finishes allowed in base price and speak with your Building & Design Consultant for specific drawings on your chosen house type and facade.






INPERFECT

THE ASHTON

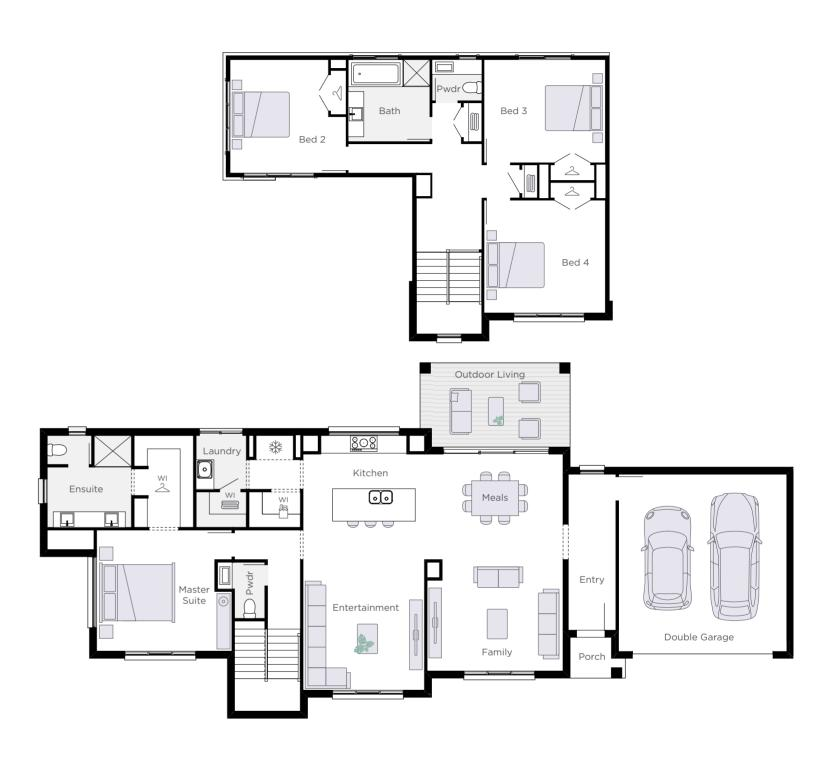
Great for acreage and corner lots, the Ashton is for those looking for something a little different. The house has a sense of separation with the master suite on the ground floor and remaining bedrooms upstairs. However, the generous sized living, dining and kitchen brings the whole family together - a perfect combination of privacy and togetherness.











4 = 2 = 2.5 = 2 =

Total m² 297 | 32sq 25.52 Width X 12.03 Length

Designed to suit:

Min lot width - 30m

Floor plan portrays the Classic facade and will differ slightly with other facade options.

1eals/Family	4.6 X 7.3
laster Suite	4.6 X 4.1
ed 2	4.0 X 3.9
ed 3	4.1 X 3.5
ed 4	4.1 X 3.8
ntertainment	4.1 X 5.7
ouble Garage	5.7 X 6.0
outdoor Living	5.1 X 2.9
orch	1.4 X 1.9






ASHTON

THE HAMPTON FACADE AND THE CUBE FACADE

Individualise your home by using different materials, textures and colour - the possibilities are endless.

Speak to a Building & Design Consultant about other facades available on the Ashton.



COUNTRY CHARM MIXED WITH MODERN

THE BRONTE

The light-filled Bronte is a single storey acreage home people are drawn to again and again. The Bronte is a luxury home with plenty of room and natural light to let life in











4 = 3 = 2 = 2 =

Total m² 347 | 37sq 29.63m Width X 19.35m Length

Designed to suit:

Min lot width - 34m

Floor plan portrays the Classic facade and will differ slightly with other facade options.


5.0 X 8.7 6.5 X 4.3 Meals/Family Master Suite Bed 2 3.0 X 3.5 Bed 3 3.0 X 3.5 Bed 4 3.2 X 4.1 Activities 4.4 X 5.8 Home Office 3.4 X 4.0 Entertainment 4.5 X 4.0 Double Garage 5.7 X 6.0 5.5 X 4.0 **Outdoor Living** 3.4 X 2.1 Porch




LIVE CLOSER TO THE land Scape

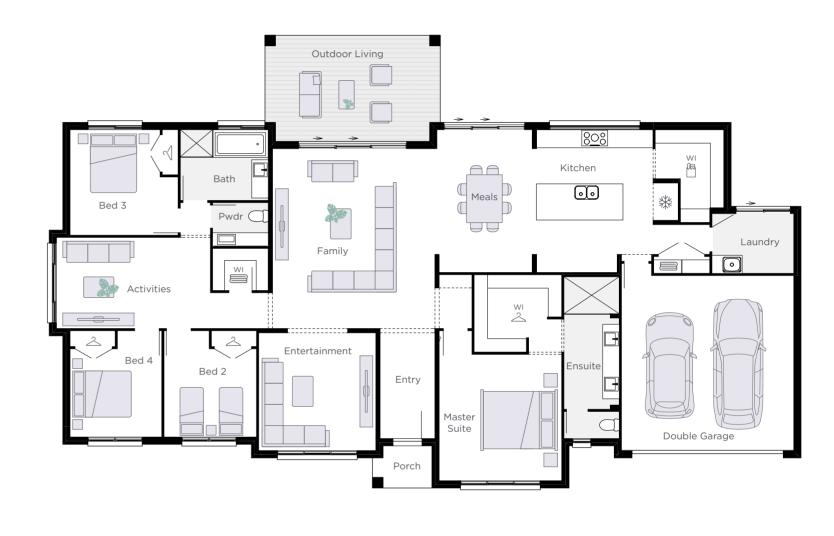
THE ESPERANCE

Uniquely separated into an array of distinct entertaining and personal zones, this luxury acreage home welcomes the sun inside at every opportunity, just as a country home should.









4 = 3 = 2 = 2 =

Total m² 288 | 30sq 24.95m Width X 15.02m Length

Designed to suit:

Min lot width - 30m

Floor plan portrays the Classic facade and will differ slightly with other facade options.

3.3 X 4.7 5.5 X 6.0 Meals Family Master Suite 4.1 X 4.2 Bed 2 3.1 X 3.5 Bed 3 3.0 X 3.5 Bed 4 3.6 X 3.5 Activities 5.1 X 3.0 Entertainment 3.9 X 3.9 Double Garage 5.7 X 5.8 5.8 X 3.5 Outdoor Living 2.0 X 1.4 Porch



A HOME THAT YOU WILL found over

THE HUNTER

Experience effortless acreage living when calling the Hunter home. Featuring a variety of open plan living spaces and spacious bedrooms, matched with a functional configuration perfect for families. The Hunter has it all.











HUNTER 37

4 = 3 = 2 = 2 =

Total m² 343 | 37sq

31.60m Width X 15.00m Length

Designed to suit:

Min lot width - 35.5m

Floor plan portrays the Classic facade and will differ slightly with other facade options.

Family/Meals 5.3 X 7.8 4.6 X 4.4 Master Suite Bed 2 3.1 X 3.4 3.5 X 3.1 Bed 3 Bed 4 2.9 X 3.1 3.0 X 4.9 Activities Entertainment 4.5 X 4.0 Home Office 3.7 X 3.0 Double Garage 6.1 X 7.0 Outdoor Living 3.5 X 7.1 2.0 X 5.1 Porch

4 = 2 = 2 = 2 =

Total m² 309 | 33sq

28.05m Width X 12.73m Length

Designed to suit:

Min lot width - 32m

Floor plan portrays the Classic facade and will differ slightly with other facade options.

Meals 4.2 X 5.5 Family 4.2 X 5.5 Master Suite 3.8 X 4.6 3.5 X 3.5 Bed 2 Bed 3 3.0 X 3.8 Bed 4 3.0 X 3.2 Entertainment 4.0 X 4.6 Home Office 2.8 X 3.8 Double Garage 6.4 X 6.0 Outdoor Living 7.5 X 3.6 4.9 X 1.8 Porch

HUNTER 33





4 = 2 = 2 = 2 = =

Total m² 289 | 31sq

26.20m Width X 11.13m Length

Designed to suit:

Min lot width - 30m

Floor plan portrays the Classic facade and will differ slightly with other facade options.

Meals Family 3.2 X 4.9 5.3 X 6.2 Master Suite 4.0 X 4.8 Bed 2 3.6 X 3.6 Bed 3 3.0 X 3.3 Bed 4 3.0 X 3.6 Activities 2.7 X 3.4 Study Nook 3.0 X 4.5 Double Garage 5.7 X 6.0 Outdoor Living 7.5 X 3.8 Porch 5.9 X 1.5


HUNTER 31




ESSENCE OF MODERN elegonce

THE LYNDHURST

This stunning architectural design allows you to live big with a modern and contemporary layout. A beautiful acreage home that lets you live the life you truly deserve.









23.03m Width X 16.50m Length

Designed to suit:

Min lot width - 27m

Floor plan portrays the Classic facade and will differ slightly with other facade options.

Meals	5.0 X 3.7
Family	5.3 X 4.8
Master Suite	4.0 X 4.2
Bed 2	3.0 X 3.8
Bed 3	3.0 X 3.8
Bed 4	3.0 X 3.8
Study	2.0 X 3.8
Entertainment	3.7 X 3.9
Double Garage	5.7 X 6.0
Outdoor Living	4.5 X 3.5
Porch	1.8 X 2.0

LYNDHURST 29

LET YOUR FACADE, SHINE







CHOOSE FROM A FACADE STYLE TO INDIVIDUALISE YOUR HOME. ADD SOME FLAIR BY ADDING DIFFERENT TEXTURES, COLOUR AND MATERIALS.



Classic facade is the standard no cost facade. All other facades are upgrade options and available at an additional cost. Images of facades shown are to be used as a guide only and may contain upgrades such as feature bricks, render, cladding, roofing, feature tiles, feature paint and upgraded garage and front doors. Material finishes shown are purely an expression of the artist and are available at additional costs. Facades shown are a style only and may differ depending on the house type chosen. Please refer to our current price list and specifications for facade finishes allowed in base price and speak with your Building & Design Consultant for specific drawings on your chosen house type and facade.






SPACES TO BE Mired

THE ARIA

This two storey home is cleverly designed for family living. The design caters to a growing family with beautiful spaces that have been thoughtfully created for spending precious time with your nearest and dearest.









2020 MBA AWARD WINNE







RIA 42

5 = 3 = 5.5 = 2 =

Total m² 389 | 42sq

12.03m Width X 22.40m Length

Designed to suit:

Min lot width - 14m

Floor plan portrays the Classic facade and will differ slightly with other facade options.

Meals 4.3 X 3.1 Family 5.1 X 7.7 Master Suite 3.7 X 4.3 3.0 X 3.2 Bed 2 Bed 3 3.0 X 3.2 2.9 X 3.5 Bed 4 3.6 X 4.0 Guest Bed Activities 4.1 X 4.0 3.7 X 4.5 Entertainment Double Garage 6.0 X 6.0 9.9 X 3.0 Outdoor Living Porch 1.7 X 1.7

5 = 3 = 3 = 2 =

Total m² 344 | 37sq 12.03m Width X 19.40m Length

Designed to suit:

Min lot width - 14m

Floor plan portrays the Classic facade and will differ slightly with other facade options.

Meals	5.1 X 3.2
Family	4.3 X 5.1
Master Suite	3.8 X 4.8
Bed 2	3.5 X 3.4
Bed 3	3.9 X 3.2
Bed 4	2.9 X 4.1
Guest Bed	3.6 X 4.1
Activities	4.2 X 3.7
Entertainment	3.7 X 4.0
Double Garage	6.0 X 6.0
Outdoor Living	4.3 X 3.4
Porch	1.7 X 1.7

ARIA 37



KICK YOUR SHOES OFF AND WELCOME

THE AURORA

An uncomplicated double storey home that takes pride in delivering naturally comfortable living spaces for the whole family.













4 = 3 = 2.5 = 2 =	Meals Family Master Suite	3.3 X 4.8 5.8 X 5.2 4.1 X 4.8	40
Total m² 378 40sq 12.60m Width X 19.40m Length	Bed 2 Bed 3 Bed 4	3.9 X 3.4 3.9 X 3.6 4.1 X 3.6	A A B
Designed to suit: Min lot width - 15m	Activities Sitting Room Home Office	4.2 X 5.4 4.2 X 5.3 3.3 X 3.0	RO
Floor plan portrays the Classic facade and will differ slightly with other facade options.	Double Garage Outdoor Living Porch Balcony	5.7 X 6.0 4.7 X 3.5 2.3 X 2.4 2.3 X 2.4	AU



FIND YOUR foundation

THE FRANKKY

A design perfect for yearround entertaining with a flow so easy, your guests won't want to leave. Large open plan living downstairs and spacious upstairs bedrooms, this design will instantly make you feel right at home.











4 = 3 = 2.5 = 2 =

Total m² 322 | 35sq 11.05m Width X 19.76m Length

Designed to suit:

Min lot width - 12.5m

Floor plan portrays the Classic facade and will differ slightly with other facade options.

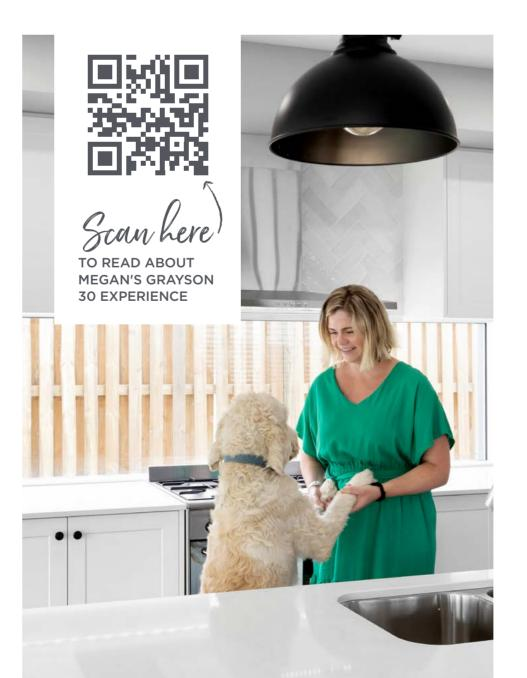
Meals/Family	4.2 X 7.8
Master Suite	3.5 X 3.7
Bed 2	4.2 X 3.0
Bed 3	3.4 X 3.5
Bed 4	4.2 X 3.0
Activities	4.1 X 2.8
Entertainment	4.2 X 3.8
Home Office	2.4 X 3.4
Double Garage	5.8 X 6.0
Outdoor Living	4.2 X 4.0
Porch	1.7 X 1.9



DESIGNED FOR QLD living

THE GRAYSON

The Grayson is a true modern Queenslander home, offering the perfect amount of room to move. This two storey home boasts a whole lot of space and comfort. With cleverly designed rooms made for a modern family, life is great in the Grayson.















GRAYSON 33

4 = 3 = 2.5 = 2 =

Total m² 309 | 33sq

11.11m Width X 18.60m Length

Designed to suit:

Min lot width - 13m

Floor plan portrays the Classic facade and will differ slightly with other facade options.

Meals 5.8 X 3.4 Family 5.8 X 4.0 Master Suite 4.4 X 4.0 Bed 2 4.7 X 3.9 Bed 3 3.7 X 3.0 Bed 4 3.7 X 3.1 4.5 X 4.8 Activities Entertainment 3.0 X 4.0 5.7 X 6.0 Double Garage Outdoor Living 5.7 X 3.0 1.7 X 2.1 Porch

4 = 2 = 2.5 = 2 =

Total m² 279 | 30sq

10.95m Width X 18.60m Length

Designed to suit:


Min lot width - 13m

Floor plan portrays the Classic facade and will differ slightly with other facade options.

Meals/Family 5.7 X 7.4 4.5 X 4.2 Master Suite Bed 2 3.0 X 3.0 Bed 3 3.0 X 3.0 Bed 4 4.7 X 4.2 Entertainment 3.0 X 4.2 Study Nook 1.6 X 3.4 Double Garage 5.7 X 6.0 Outdoor Living 5.7 X 3.0 Porch 1.7 X 2.1

GRAYSON 30


141




HOLIDAY AT HOME everyo

THE HARPER

The design of this two storey home is so luxe, it will make you feel like you're on a holiday every single day. You'll be swept away by beams of dazzling light decorating each and every room.











4 = 3 = 2.5 = 2 =

Total m² 273 | 29sq 8.55m Width X 19.45m Length

Designed to suit:

Min lot width - 10m

Floor plan portrays the Classic facade and will differ slightly with other facade options.

Meals/Family	3.6 X 7.1
Entertainment	3.6 X 3.4
Master Suite	4.4 X 4.1
Bed 2	3.0 X 3.3
Bed 3	3.4 X 3.4
Bed 4	3.3 X 3.4
Activities	3.9 X 3.6
Study Nook	1.8 X 2.3
Double Garage	5.7 X 6.0
Outdoor Living	3.1 X 3.1
Porch	2.4 X 2.1



HARPER

THE DAINTREE FACADE

Individualise your home by using different materials, textures and colour - the possibilities are endless.


Speak to a Building & Design Consultant about other facades available on the Harper.



LIVEIN

THE HARVEY

The Harvey offers a space for everything and everyone. This clever design allows for spacious bedrooms and an assortment of living spaces so your family can live in harmony.













HARVEY 37

4 = 3 = 3.5 = 2 =

Total m² 346 | 37sq

12.08m Width X 20.53m Length

Designed to suit:

Min lot width - 14.0m

Floor plan portrays the Classic facade and will differ slightly with other facade options.

Meals 3.4 X 3.5 Family 5.4 X 5.9 3.8 X 4.1 Master Suite Bed 2 3.5 X 3.7 4.1 X 3.9 Bed 3 Guest Bed 3.9 X 3.0 Entertainment 4.1 X 3.6 4.7 X 5.1 Activities Home Office 3.0 X 3.4 Study Nook 1.6 X 3.8 Double Garage 5.7 X 6.0 Outdoor Living 4.1 X 3.0 Porch 1.9 X 2.2

4 = 3 = 3 = 2 =

Total m² 318 | 34sq 10.98m Width X 20.66m Length

Designed to suit:

Min lot width - 12.5m

Floor plan portrays the Classic facade and will differ slightly with other facade options.

Meals 3.3 X 3.6 4.6 X 5.4 Family Master Suite 3.6 X 4.2 Bed 2 4.3 X 3.7 Bed 3 3.3 X 3.2 Guest Bed 3.3 X 3.1 3.3 X 4.3 Entertainment Activities 4.6 X 5.1 Home Office 3.0 X 3.4 Double Garage 5.7 X 6.0 3.4 X 3.0 Outdoor Living Porch 1.8 X 2.2


HARVEY 34



COME HOME TO happiness

THE HUXTON

The Huxton will make coming home a dream. The ground floor is perfect for those who love entertaining while upstairs boasts luxurious bedrooms for when it's time to rest. It won't be a hard decision choosing the Huxton as your new home.



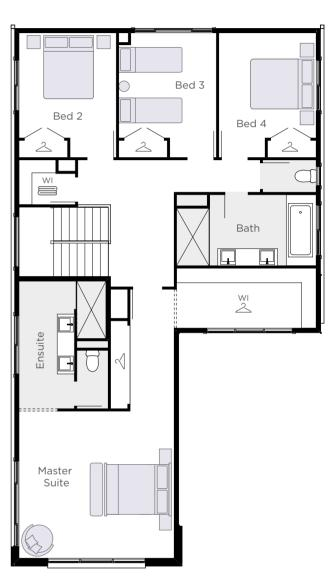




Scan me to take a Virtual Tour







4 🕮 2 🕮 2.5 🗐 2 😂

Total m² 322 | 35sq 11.28m Width X 20.20m Length

Designed to suit:

Min lot width - 14m

Floor plan portrays the Classic facade and will differ slightly with other facade options.

Meals 4.2 X 4.3 6.3 X 5.3 Family Master Suite 4.8 X 4.5 3.0 X 3.8 Bed 2 Bed 3 3.0 X 3.8 3.0 X 3.8 Bed 4 Entertainment 4.8 X 4.7 Home Office 3.0 X 3.7 5.8 X 6.0 Double Garage Outdoor Living 5.0 X 3.6 1.8 X 1.8 Porch


HUXTON 35



FEEL ENLIGHTENED AT home

THE LOTUS

This design is a true beauty, with a floor plan that will allow you to let life in. The Lotus will bring joy to your heart and mind - a perfect home to create lasting memories.







2021 MBA REGIONAL AWARD WINNER

2021 HIA REGIONAL AND DISPLAY HOME OF THE YEAR AWARD WINNER







LOTUS 35

5 = 3 = 3.5 = 2 =

Total m² 322 | 35sq

11.28m Width X 20.20m Length

Designed to suit:

Min lot width - 12.5m

Floor plan portrays the Classic facade and will differ slightly with other facade options.

Meals 4.2 X 3.9 4.8 X 5.1 Family Master Suite 4.8 X 4.0 Bed 2 3.0 X 3.4 Bed 3 3.2 X 3.1 Bed 4 3.0 X 3.2 3.0 X 3.0 Guest Bed Activities 3.0 X 5.0 3.5 X 3.5 Entertainment Double Garage 5.8 X 6.0 Outdoor Living 5.0 X 3.6 Porch 1.4 X 1.8

5 🕮 3 🕮 3.5 🗐 2 🕽

Total m² 313 | 34sq 10.98m Width X 20.20m Length

Designed to suit:

Min lot width - 12.5m

Floor plan portrays the Classic facade and will differ slightly with other facade options.

Meals 4.2 X 3.9 Family 4.5 X 5.1 Master Suite 4.5 X 4.0 Bed 2 2.9 X 3.4 Bed 3 4.2 X 3.1 Bed 4 3.0 X 3.8 2.9 X 3.0 Guest Bed Activities 2.9 X 5.0 Entertainment 3.3 X 3.5 Double Garage 5.7 X 6.0 Outdoor Living 4.7 X 3.6 Porch 1.7 X 1.8

LOTUS 34


AT SHORELINE, REDLAND BAY



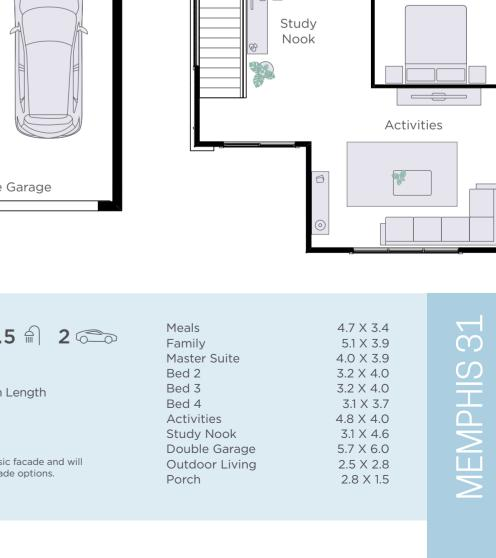
A HOME TO CREATE Wenvolves

THE MEMPHIS

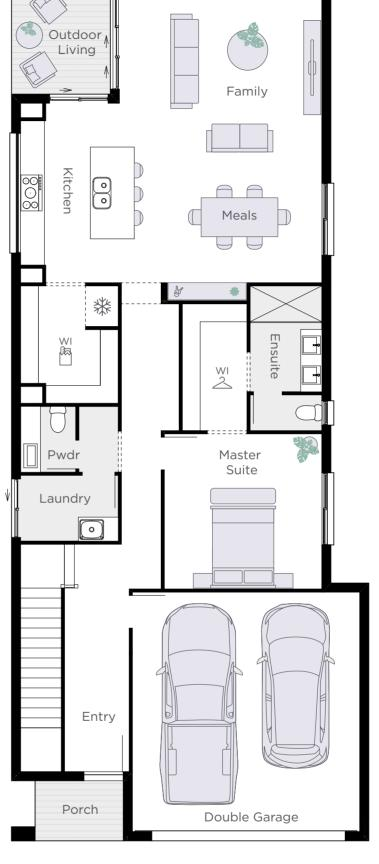
The Memphis presents versatile double storey living well-suited for an older family. A master oasis on the ground floor and an exclusive kids retreat upstairs, everyone will be happy to call the Memphis home.














4 🕮 2 🕮 2.5 🗐 2 🕽

Total m² 285 | 31sq 8.95m Width X 22.50m Length

Designed to suit:

Min lot width - 10m

Floor plan portrays the Classic facade and will differ slightly with other facade options.




CAPTURE THE BEAUTY OF living

THE MONTEREY

The Monterey makes a lasting impression as it sinks in and celebrates its surrounds.

Spread out over two levels, this uncluttered layout offers a beautiful backdrop for beautiful moments.











MONTEREY 37

4 = 3 = 2.5 = 2 =

Total m² 344 | 37sq

11.08m Width X 21.20m Length

Designed to suit:

Min lot width - 13m

Floor plan portrays the Classic facade and will differ slightly with other facade options.

Meals 4.2 X 5.1 5.7 X 5.6 Family Master Suite 4.5 X 4.8 2.8 X 3.5 Bed 2 Bed 3 2.8 X 3.5 Bed 4 2.8 X 3.5 Activities 4.6 X 3.4 Entertainment 4.6 X 4.3 5.8 X 6.0 Double Garage Home Office 3.1 X 3.9 4.4 X 4.0 **Outdoor Living** Porch 1.4 X 1.8

4 🕮 2 🕮 2.5 🗐 2 😂

Total m² 300 | 32sq

10.68m Width X 20.20m Length

Designed to suit:

Min lot width - 12.5m

Floor plan portrays the Classic facade and will differ slightly with other facade options.

Meals 4.2 X 4.3 Family 5.7 X 5.3 Master Suite 4.1 X 4.5 Bed 2 2.8 X 3.8 Bed 3 2.8 X 3.8 Bed 4 2.8 X 3.8 4.2 X 4.7 Entertainment Home Office 2.7 X 3.7 5.8 X 6.0 Double Garage Outdoor Living 4.4 X 3.6 1.4 X 1.8 Porch

MONTEREY 32










LIVE IN Cuxury

THE OSCAR

There's no doubt that the Oscar has been made for families with a love for entertaining and soaking in the sights; a clever design served with a generous slice of luxury on the side.





















OSCAR 37

4 = 3 = 2.5 = 2 =

Total m² 347 | 37sq

10.40m Width X 21.20m Length

Designed to suit:

Min lot width - 12.5m

Floor plan portrays the Classic facade and will differ slightly with other facade options.

Meals 3.8 X 4.0 Family 5.6 X 5.2 Master Suite 4.4 X 4.1 3.9 X 4.0 Bed 2 Bed 3 3.9 X 3.4 3.4 X 3.4 Bed 4 4.0 X 4.3 Entertainment Activities 5.6 X 5.0 Study 2.5 X 3.5 Double Garage 5.7 X 6.0 4.8 X 4.0 Outdoor Living Porch 2.0 X 1.8

4 = 3 = 2.5 = 2 =

Total m² 307 | 33sq

10.57m Width X 18.98m Length

Designed to suit:

Min lot width - 12.5m

Floor plan portrays the Classic facade and will differ slightly with other facade options.

Meals	3.8 X 3.5
Family	5.7 X 4.4
Master Suite	4.3 X 3.9
Bed 2	3.9 X 3.5
Bed 3	3.4 X 3.0
Bed 4	3.9 X 3.5
Entertainment	4.0 X 3.3
Activities	3.9 X 3.6
Study	2.4 X 2.7
Double Garage	5.7 X 6.0
Outdoor Living	4.8 X 3.5
Porch	1.9 X 1.7


OSCAR 33





THE PRESTON

You won't want to leave home when the Preston is so perfectly designed. This double storey floor plan will cater to your every desire, so much you'll feel like you're living in a palace.

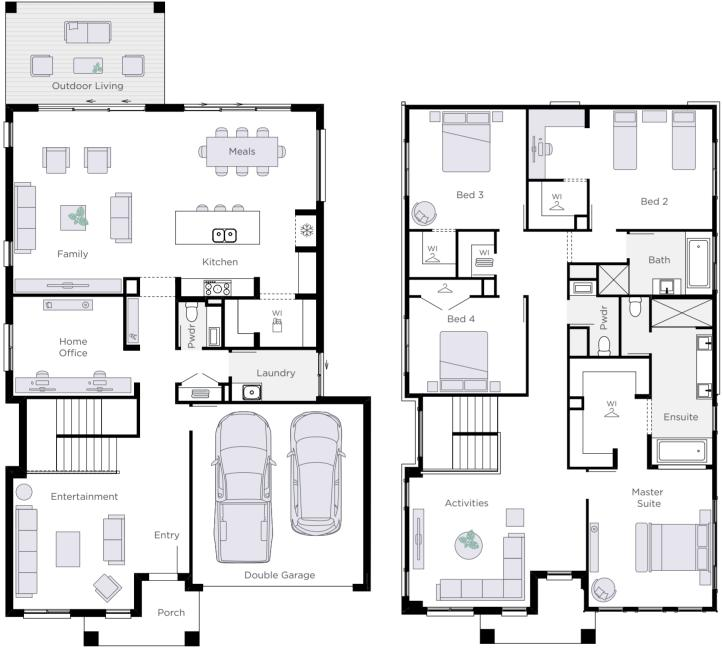














PRESTON 40

4 🕮 3 🕮 2.5 🗐 2 🕽

Total m² 377 | 40sq

12.15m Width X 21.42m Length

Designed to suit:

Min lot width - 14.5m

Floor plan portrays the Classic facade and will differ slightly with other facade options.

4.7 X 3.3 Meals Family 5.4 X 6.1 4.1 X 4.6 Master Suite Bed 2 4.1 X 4.0 3.9 X 4.0 Bed 3 Bed 4 3.9 X 3.2 4.0 X 4.4 Activities 4.0 X 4.5 Entertainment Home Office 3.7 X 3.3 Study Nook 1.9 X 2.3 Double Garage 5.7 X 6.0 Outdoor Living 5.3 X 3.4 Porch 3.8 X 2.2

4 🕮 3 🕮 2.5 🗐 2 😂

Total m² 328 | 35sq

11.01m Width X 20.69m Length

Designed to suit:

Min lot width - 12.5m

Floor plan portrays the Classic facade and will differ slightly with other facade options.

Meals 4.5 X 3.3 4.2 X 6.1 Family Master Suite 4.3 X 4.5 Bed 2 3.5 X 4.0 3.1 X 4.0 Bed 3 Bed 4 3.1 X 3.3 Activities 4.3 X 4.5 Entertainment 2.9 X 4.6 Home Office 2.9 X 3.3 Study Nook 1.9 X 2.3 5.7 X 6.0 Double Garage Outdoor Living 4.5 X 3.4 Porch 1.9 X 1.2

PRESTON 35



PRESTON

THE CUBE FACADE ON DISPLAY AT PROVIDENCE, SOUTH RIPLEY

Individualise your home by using different materials, textures and colour - the possibilities are endless.

Speak to a Building & Design Consultant about other facades available on the Preston.




TRANSFORM
THE WAY


you live

THE RAYVEN

The Rayven will encourage you to reimagine what double storey living looks like. A home that has everything you could possibly need in one clever design, allow the Rayven to transform the way you live









4 🕮 2 🕮 2.5 🗐 2 😂

Total m² 251 | 27sq 14.79m Width X 11.98m Length

Designed to suit: Min lot width - 20.0m

Floor plan portrays the Classic facade and will differ slightly with other facade options.

Meals	2.8 X 5.0
amily	3.3 X 4.5
Master Suite	4.0 X 4.1
Bed 2	3.6 X 3.0
Bed 3	3.7 X 3.1
Bed 4	3.0 X 3.6
Entertainment	3.6 X 5.9
Home Office	3.4 X 2.0
Double Garage	5.7 X 6.0
Outdoor Living	3.7 X 3.4
Porch	1.5 X 1.1

LET YOUR FACADESHINE FACADE



CHOOSE FROM A RANGE OF FACADE STYLES TO INDIVIDUALISE YOUR HOME. ADD SOME FLAIR BY ADDING DIFFERENT TEXTURES, COLOUR AND MATERIALS.





















Classic facade is the standard no cost facade. All other facades are upgrade options and available at an additional cost. Images of facades shown are to be used as a guide only and may contain upgrades such as feature bricks, render, cladding, roofing, feature tiles, feature paint and upgraded garage and front doors. Material finishes shown are purely an expression of the artist and are available at additional costs. Facades shown are a style only and may differ depending on the house type chosen. Please refer to our current price list and specifications for facade finishes allowed in base price and speak with your Building & Design Consultant for specific drawings on your chosen house type and facade.



Thurstown

TO OUR CUSTOMERS

Don't just take our word, take theirs! We want to highlight the people who have chosen to Let Life In with Brighton over the years and their stories about building their dream homes.



As parents, David and Monique have made it their priority to give their family the best life they can and for them, this meant a family a home to call their own. Discover how they achieved this by building new with Brighton.







Building the home of her dreams at the age of 50, single mother Liz is incredibly proud to show her kids that the sky is the limit and that you can do whatever you set your mind to. Discover how Liz found community in our Brighton Homes family.

Harrison & —Breanna

At just 19 & 20, Breanna and Harrison decided to build with Brighton for their first home. We take a look at their journey with Brighton and how they navigated a home build as their first property adventure.



Angelo & Tony

As seasoned renovators, Angelo and Tony decided it was time to finally retire the tools and build new. After struggling to transform an established property into their perfect home, Angelo and Tony turned to Brighton to build their home from scratch.



SEE THE LOVE FROM OUR CONSUMERS

DID YOU KNOW THAT THE NUMBER OF BRIGHTON FOLLOWERS INCREASES EVERY WEEK? WE MUST BE DOING SOMETHING RIGHT!

Check us out on Product Review , Facebook and Instagram and see for yourself why our awesome customers have shared their love of building with Brighton. Giving you the confidence in choosing your new home builder.



"All of the Brighton Homes personnel we met and worked with along the way are all fabulous people! We love a good chat and cheeky banter, and everyone was so friendly, helpful, and made us feel so extremely welcome. We want to do it all again."

MARK MAY 2021



"Myself and my wife are so very happy with Brighton Homes especially the help and assistance we have received from our Building and Design Consultant, I think it should be specialist.

The service, expertise, help and assistance we have received was second to none. I cannot fault the whole process so far from picking a design to arranging our colour scheme.

If you are thinking of building a dream home head to Brighton Homes first and it will be your last as you will find your dream home there.

Very very happy."

LES AND MARYJANUARY 2021

.. "We have been in our new house for almost a week now! I want to say from the bottom of my heart how truly happy we are with the house! I cannot thank our Site Manager and his tradesmen enough for the work they have done! We are so in love with the place, I keep saying how amazing everyone has been from our sales representatives to our interior designer! Customer Service has been 10/10 and communication has been 10/10. If I ever build again it will definitely be with Brighton Homes and our Site Manager and his tradesmen! For most of the build we were stuck in NSW and couldn't visit often but our Site Manager made sure I was included with weekly phone calls and weekly photo uploads! Even after we received our keys there were minor issues we noticed and our Site Manager resolved them all that same day we reported it or a day or two later! So our biggest thank you to your whole team!"

ALEX & AGATA
SEPTEMBER 2021

"I can't thank the Brighton Homes team enough for making this journey so smooth and enjoyable... Couldn't have asked for a better builder, truly. A huge thank you to our Building & Design Consultant for starting our dream journey. To our Interior Design Consultants at the "MyChoice Design Studio", thank you for all your knowledge and help (thank you for putting up with my ever changing tile choices). Thank you to our Project Coordinator, for making everything run so smoothly. And all the team behind the scenes that work so hard!... You are all amazing. The last thank you would have to be to Site Manager... Couldn't have done this without you!! Thank you for being so accommodating, and for putting up with all my phone calls and messages asking how the build was going...you truly are the best!!"

SUSANNA @COASTALHAMPTONSTYLE APRIL 2021

"A big thank you to our builders Brighton Homes who have done an amazing job! We had a great Building & Design Consultant, Project Coordinator, and our Site Manager who has taken the utmost care in building our home. Feeling super blessed today and grateful."

@OUR.KAIYA.IN.EVERLEIGH

NOVEMBER 2021









Seam Me FOR OUR FULL PRICE LIST



